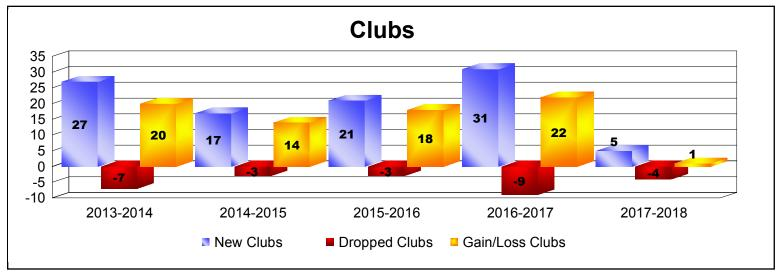
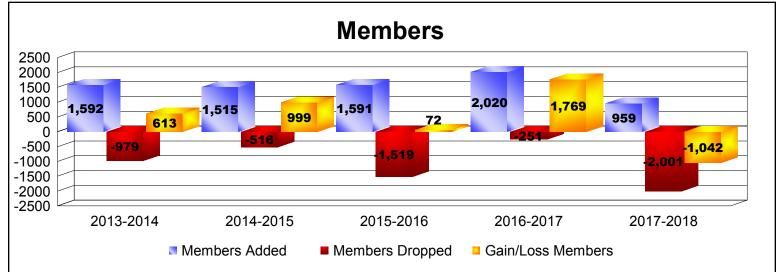
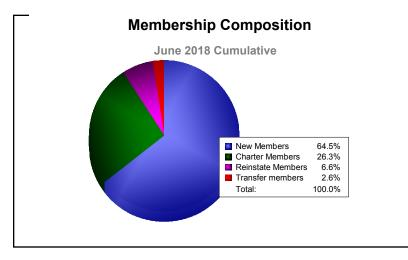
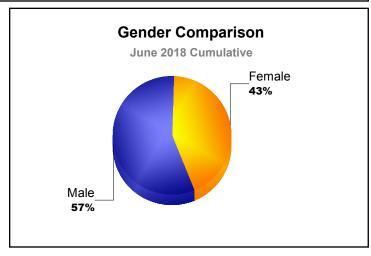
District 386 As of June 2018 Cumulative

Year	New Clubs	Dropped Clubs	Gain/ Loss Clubs	New Members	Charter Members	Reinstate Members	Transfer Members	Total Member Added	Total Members Dropped	Gain/ Loss Members
2013-2014	27	-7	20	709	836	23	24	1592	-979	613
2014-2015	17	-3	14	824	638	18	35	1515	-516	999
2015-2016	21	-3	18	787	751	25	28	1591	-1519	72
2016-2017	31	-9	22	897	1062	40	21	2020	-251	1769
2017-2018	5	-4	1	619	252	63	25	959	-2001	-1042
Average	20	-5	15	767	708	34	27	1535	-1053	482









MBR0065 Page 1 of 1 8/27/2018 9:24:44AM